







# □ BLG76







□ BLG77



The BLG Series is able to close off access to secure sites and restrict both vehicle and pedestrian traffic. These gates are designed for intensive use, can function in a great variety of climatic conditions and are highly reliable.

### ▲ SECURITY & SAFETY

- Reinforced housing and chain link fence to dissuade fraudulent entries
- Mechanical locking of the arm in open and closed positions
- Opening cycle between 7 and 10 seconds
- ETL Listed to UL325 standards to ensure maximum user safety



# ▲ AESTHETICS & CUSTOMIZATION

- Non-Standard RAL colors (option)
- Ornamental fencing (option for BLG77)
- Different heights and lengths available
- Electro magnetic tip support to prevent fraudulent entries

# • Electro ma

# ADAPTABILITY & FLEXIBILITY

- Efficient control of vehicle access
- Closing of wide openings (master/slave configuration)
- Very small footprint



Maximum free passage 19'-7" (6 m)



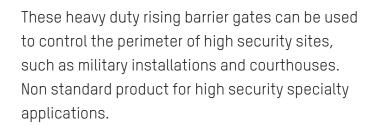
## RELIABILITY & PERFORMANCE

- Designed for intensive use (more than 1,000 passages a day)
- Consistent performance in all climatic conditions (down to -49°F [-45°C])
- Faster than a sliding gate system (between 7 and 10 seconds)
- High reliability
- Offers both security and high vehicle flow
- Measured MCBF (Mean Cycles Between Failures)
- Smooth movement for prolonged equipment life





Maximum free passage 10' (3 m)





Maximum free passage 20' (6 m)

### ▲ SECURITY & SAFETY

- I-Beam central arm for impenetrable access control
- Safety detection photocells for increased user safety
- Anti-vandalism
- Audible alarm
- Reinforced arm support

## ▲ AESTHETICS & CUSTOMIZATION

- Non-Standard RAL colors available (option)
- Reinforced plate at extremity to prevent forced entry (BL53HD model)

## ▲ ADAPTABILITY & FLEXIBILITY

- Different arm designs (optional)
- Completely enclosed operator

# ▲ RELIABILITY & PERFORMANCE

- Measured MCBF (Mean Cycles Between Failures)
- Impact simulation





### CONTROL

- Photocell
- Laser






### **SAFETY EDGE** (included with BLG76 & BLG77)

- Increased safety feature for enhanced user protection
- Automatically



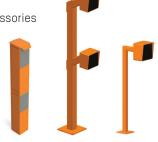
reverses upon contact

### **ORNAMENTAL FENCE** (BLG77 option)



### **PEDESTAL**

- Post for integration of accessories
- Car, truck or dual height
- Ideal for rising barriers



### COMMAND

• Remote control



### DETECTION

• Loop detector



#### TRAFFIC LIGHTS

• Installed on stand alone post or affixed to the operator



