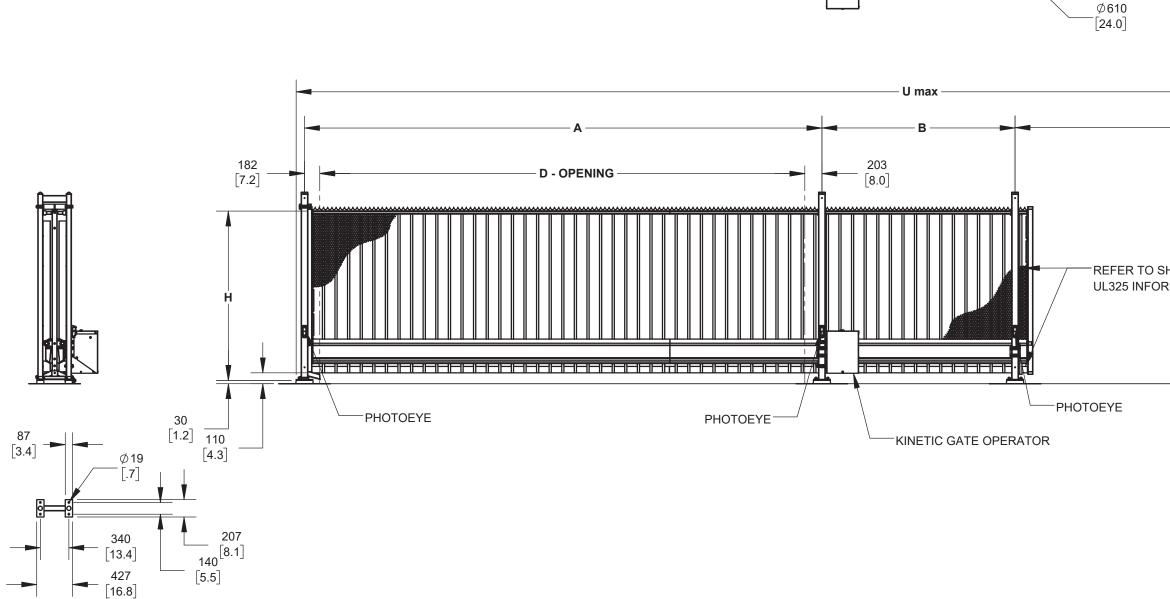
Delta Model	н	Α	В	С	D	Umax			
50/200	2000 [78.7]	5260 [207.1] 2300 [90.6] 5260 [207.1] 4875 [191.9]	1207 11 2300 190 61 5'		5260 [207 1] 2300 [90 6] 5260 [207 1] 4875 [191	07 11 4875 [191 9] 12960 [510	12960 [510.2]		
50/250	2500 [98.4]		2000 [00.0]	0200 [201.1]		12000 [010.2]			
60/200	2000 [78.7]	6160 [242.5]	2300 [90.6] 6160 [242.5]		5775 [227.4]	14760 [581.1]			
60/250	2500 [98.4]	0100 [212:0]	2000 [00:0]	0100 [212.0]	0110 [221.4]				
70/200	2000 [78.7]	7460 [293.7]	2800 [110.2]	7460 [293.7]	7075 [278.5]	17860 [703.1]			
70/250	2500 [98.4]	1100 [200.1]							11000 [100.1]
85/200	2000 [78.7]	8660 [340.9]	2800 [110.2] 8660 [340.9]	8660 [340 9]	8660 [340 9]	8275 [325.8]	20260 [797.6]		
85/250	2500 [98.4]	0000 [040.0]	2000 [110.2]	0000 [040.0]	0210 [020.0]	20200 [797.0]			
95/200	2000 [78.7]	9560 [376.4]	2800 [110.2]	9560 [376.4]	9175 [361.2]	22060 [868.5]			

DIMENSIONS ARE SHOWN IN MILIMETERS, DIMENSIONS SHOWN IN L. LARE IN INCHES

T



FINISH

STANE HOT D MILL F

OPTIC

NETER SECURITY

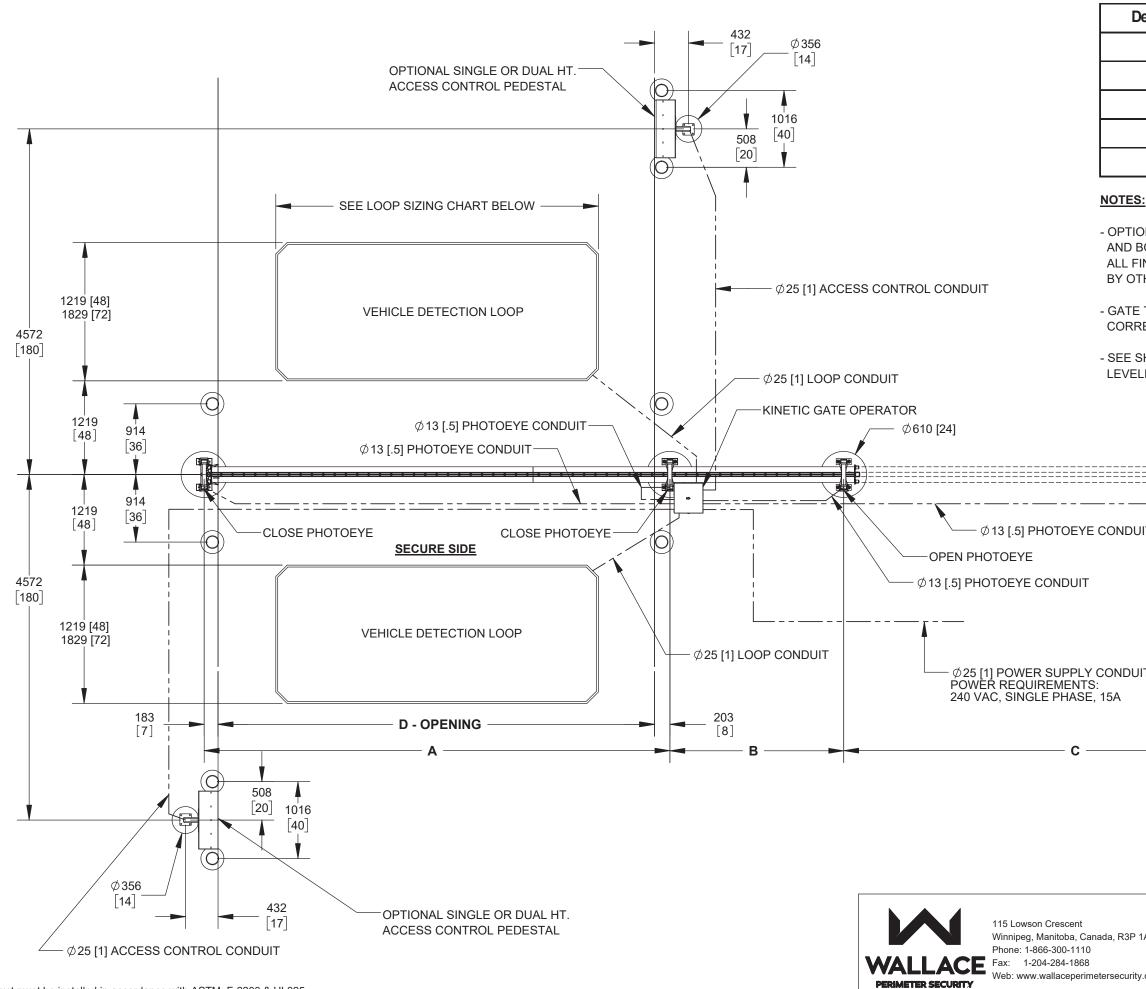
T,

<u>0.50</u>

•

115 Lowson Crescent Winnipeg, Manitoba, Canada, R3P 1 Phone: 1-866-300-1110 LLACE Fax: 1-204-284-1868 Web: www.wallaceperimetersecurity

	C		
HEET MAT	6 FOR ION		
	GRADE	PHOTOEY	<u>-</u>
DARI DIPPI FINIS	TES: D FINISH: ED GALVANIZED ON ALL STEEL COMPO H ON ALL ALUMINUM COMPONENTS . POWDER COAT FINISH AVAILABLE, RA		SPECIFIED
	Product must be installed in accordance with AS Description: DELTA CANTILEVER SLID STANDARD DIMEN	E GATE	& UL325
IA6	Customer: Finish:		Date:
.com	SEE FINISH NOTES Drawing No. DELTA-04-13-20	Rev.	4/13/2020 Sheet: 1 of 6



Product must be installed in accordance with ASTM: F-2200 & UL325

Delta Model	D - OPENING	LOOP WIDTH	
50	4875 [191.9]	3658 [144.0]	
60	5775 [227.4]	4267 [168.0]	
70	7075 [278.5]	5486 [216.0]	
85	8275 [325.8]	6096 [240.0]	
95	9175 [361.2]	6096 [240.0]	

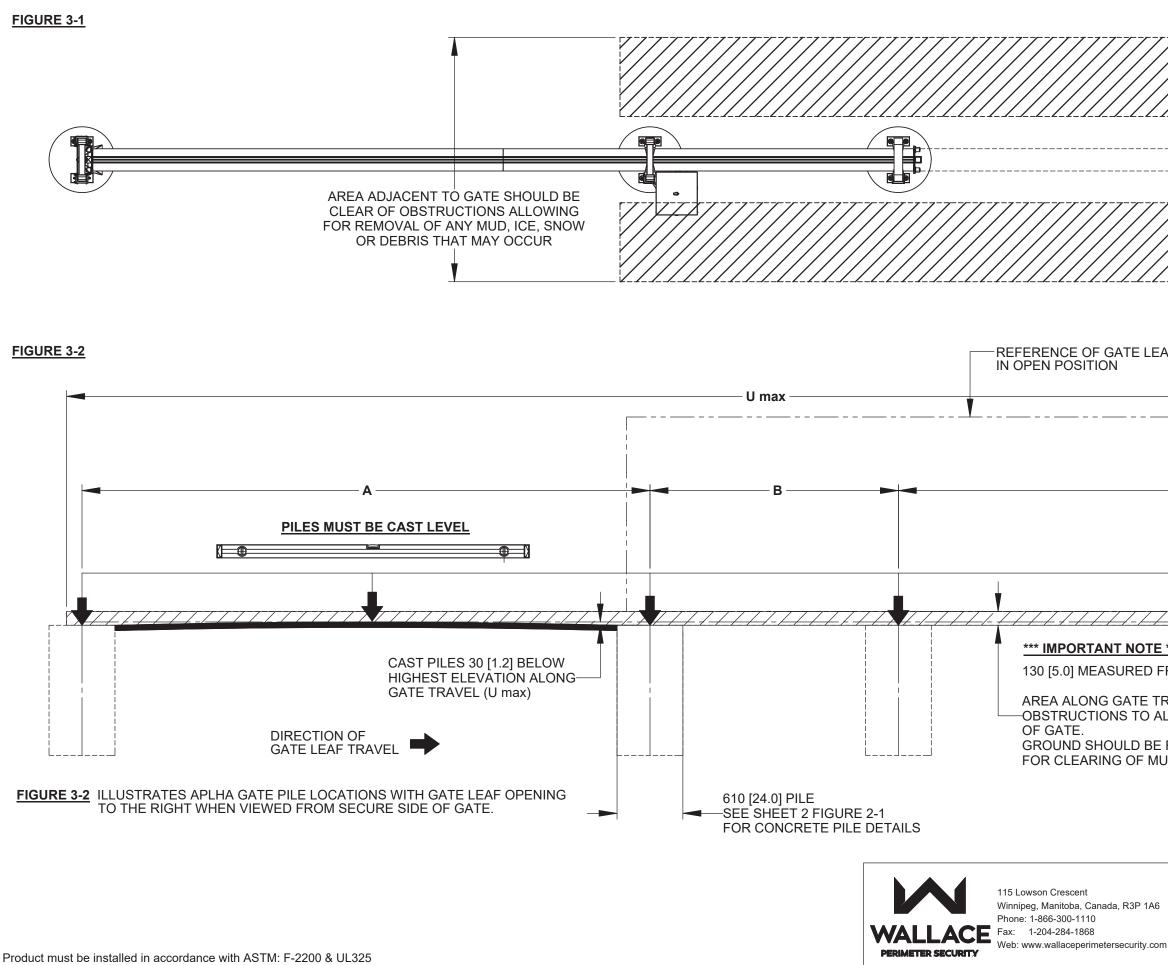
- OPTIONAL ACCESS CONTROL HARDWARE, VEHICLE DETECTION LOOP AND BOLLARD LOCATIONS ARE SUPPLIED AS A REFERENCE ONLY. ALL FINAL MATERIALS AND LOCATIONS ARE SUPPLIED AND INSTALLED BY OTHERS UNLESS OTHERWISE SPECIFIED AT TIME OF ORDER.

- GATE TRAVEL DIRECTION MUST BE SPECIFIED AT TIME OF ORDER FOR CORRECT PLACEMENT OF CONDUIT AND GATE OPERATOR.

- SEE SHEET 3 FOR GENERIC FOUNDATION SIZING, INSTALLATION AND LEVELING NOTES.

==		
IT		
	OPEN PHOTOEYE	
IT		

	Description: DELTA CANTILEVER SLIDE GATE GENERIC SITE LAYOUT / CONDUIT REQUIREMENTS			
	Customer:			
A6	Finish:		Date: 4/13/2020	
com	Drawing No. DELTA-04-13-20	Rev.	Sheet: 2 of 6	



		-7-7-1	
///////////////////////////////////////			
,,,,,,,,,,,,,,,,,,,,,,,,,,,,,,,,,,,,,,,	7777	777	
		-	
AF			
— C —		-	
		-	

<u> </u>			
FROM TOP OF PILE.			
RAVEL MUST BE CLEAR OF			
ALLOW FOR PROPER OPERATION	 		
RESILIENT ENOUGH TO ALLOW			
UD, ICE, SNOW OR DEBRIS BUILD UP	•		
Description:			
DELTA CANTILEVER SLIDE GATE			
GENERIC SITE LAYOUT / CONDUIT REQUIREMENTS			
Customer:			
Finish:	_	Date:	
m Drawing No.	Rev.	4/13/2020 Sheet:	
DELTA-04-13-20		3 of 6	
		-	

